Make a lasting impression.



Optional accessories



Wide Table (sewing machines)

For easier handling of fabrics when quilting or sewing large projects.



Creative Quilting Kit

Wide table, free motion guide grip, quilting guide, open toe walking foot, 1/4" piecing foot with guide.



Free Motion Guide Grip

Keep fabric taut with the guide grip as you sew free motion embroidery.



PE-Design (embroidery machines)

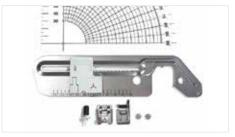
Brother's embroidery design software PE-Design offers powerful features to suit both beginners and professionals alike.



Multi Function Foot Controller (sewing machines)

Allows various sewing functions to be controlled from the foot pedal. Choose from:

- Thread cutter
- Sewing one stitch
- Reverse stitch
- · Needle up / down.



Circular Attachment

Create precise circles with a radius ranging from 30 to 130 mm. A great tool for creating circles with straight stitching, zig-zag, embellishing and decorative stitches.



Bobbin Work Kit (sewing machines)

With the bobbin work kit, you can create a 3D-optic through the use of heavy threads on the bobbin case.



Couture Kit

Includes 6 kinds of useful sewing feet:

- Adjustable binder foot
- Gathering foot
- 5-groove pin tuck foot
- Straight stitch foot and needle plate set
- Adjustable zipper/piping foot (included with Innov-is F480)
- Non-stick foot (included with Innov-is F480)

Follow brothersewinguk

For the full range of accessories available see www.brothersewing.co.uk


Contact:



Brother Sewing Machines Europe GmbH UK Branch Shepley Street, Audenshaw, Manchester M34 5JD www.brothersewing.co.uk

Innovis F-Series





Innov-1s F-Series

Bring your creativity to life with the F Series sewing and embroidery range.

- Advanced needle threader
- Quick-set bobbin and winder
- User-friendly LCD screen
- Automatic thread cutter
- SFDS: Square Feed Drive System
- Plus much more!



Enjoy the freedom to be even more creative

Brother's Innov-is F-Series offers you advanced functionality with easy handling and useful features. Creative sewing and embroidery is practically effortless, thanks to these sleek, modern machines.

What will you create next?

Sew with confidence. Sew with ease.

Whether you are a beginner or more advanced sewer our Innov-is F420 makes sewing a breeze. User-friendly features and automatic needle threading give you more time to do exactly what you love – being creative!



Sewing joy!



Innov-is F420

Thanks to its advanced Square
Feed Drive System (SFDS) the
F420 will comfortably handle
a wide range of fabrics from
lightweight silks to heavy denim's.
Enjoy embellishing your creations
with the huge range of decorative
stitches.

The built-in lettering makes it easy to add those personal touches such as adding a name to a child's quilt or blanket.

You will love the versatility and range of practical features, all designed to make your sewing more enjoyable.











Be unique. Create projects with your own style







Innov-is F440E

The Innov-is F440E is an embroidery machine with intuitive technology and impressive built-in designs. Its wide range of versatile functions allows you to add colour and design to almost any project. The machine also features built-in fonts, so you can also monogram items with ease.

The Innov-is F480 is the ideal machine for sewing and embroidery projects alike. Packed with features and superior quality, you can create labels, monograms and even your own stitch patterns. Its easyto-use keypad and numerous advanced features make this machine a favourite amongst premier sewers.





Uniquely handcrafted with love!









Discover the magical world of sewing and embroidery

Express your creativity in unlimited ways with the Innov-is F-Series range. Whether you are new to sewing or a seasoned seamstress, our machines allow you to enjoy creating everything from high fashion to home furnishings.



Bobbin winding system

Fast and simple threading make winding bobbins quick and easy.



Automatic thread cutter

Automatically cut upper and lower threads.



SFDS: Square Feed Drive System

Square Feed Drive System gives you smooth, even feeding action for superior stitch quality on any weight of fabric.



Lock stitch button

At the touch of a button, tie-off stitches can be easily sewn at the beginning and end of the stitch.



LCD screen

All sewing information displayed on a clear, backlit screen. The Innov-is F440E and F480 come with a coloured screen, while the Innov-is F420 is equipped with a monochrome display.



Drop-in bobbin

Just drop-in a bobbin and you're ready to sew.



Advanced needle threading system

Effortlessly thread the needle by simply lowering the lever.



Slide speed control

Adjust the sewing speed from slow to fast. This can also be used to adjust the stitch width while sewing.



Adjustable presser foot pressure

Helps you stitch pucker-free seams on even the most stretchy of fabrics with a simple electronic adjustment on the screen.

Sewing features

With a full range of features suited for beginners to professionals, Brother sewing machines make sewing almost effortless. Intuitive controls and convenient features such as an automatic thread cutter plus up to 850 superior quality stitches per minute. Expressing your creativity has never been so easy.





Up to 182 sewing stitches

Choose from numerous stitches built-in the machine, giving you unlimited creativity. Also includes up to 10 button holes and up to 5 lettering styles.



Multi-directional sewing

The Innov-is F480 can sew in four directions enabling larger decorative stitches.



Combine stitches

Combine up to 70 stitch patterns and save them to memory.



Stitch reference guide

Choose the required stitch from this useful chart inside the top cover.



Adjustable thread tension

Achieve the best possible stitch quality across different fabrics by adjusting the tension of the upper thread. The Innov-is F420 offers manual controls, while models Innov-is F440E and F480 provide automatic controls.



My Custom Stitch™

Design your own stitch patterns or edit and change the built-in template designs and save for future use. (not available with Innov-is F440E)



iee aiiii

Ideal for sewing tubular items like sleeves, trouser legs, etc.



Embroidery features

Combine your sewing skills with elegant embroidery to create unique masterpieces. Personalise and embellish your projects with one of the many built-in embroidery designs or import your own using the USB port. With a top speed of 650 stitches per minute you will add beautiful decorative embroidery and lettering to your projects in no time.






Large embroidery area (180 x 130 mm)

The embroidery machines have a large embroidery area so you can express your creative ideas and embroider larger designs.



138 built-in embroidery designs

Choose from a wide variety of florals, animals, geometrics, seasonal designs and much more. With our built-in designs, you can start embroidering right away.



Built-in font styles

Easily personalise your sewing and embroidery projects by choosing from 11 built-in font styles, available in 3 sizes.



USB port

Connect a USB device such as a USB flash drive or a card reader/writer and load your embroidery design directly to the machine.



Patterned frame shapes

Put the finishing touch to your embroidery with an elegant frame. Choose from 10 frame shapes and 14 stitch types for an overall total of 140 different patterns available. Combine with lettering to create unique and stylish monograms.



Text editing functions

Add multiple lines of text and align it to the left, centre or right. Text rotation and font selection are also available from one single editing panel.



Editing embroidery patterns

Easily adjust the size, rotation or mirror embroidery patterns with the touch of a button.

Additional features in detail:

Combine embroidery patterns

This function also enables embroidery patterns to be combined or lettering to be added to

Thread sensor

The machines Innov-is F440E and F480 are equipped with upper and lower thread sensors that warn when thread is broken or has run out.

Choose the model that's right for you







	•		•
Features	Innov-is F420	Innov-is F440E	Innov-is F480
Type of screen	LCD screen	LCD touchscreen colour	LCD touchscreen colour
Display size	3.5"	3.7"	3.7"
Number of sewing stitches *	140		182
Buttonholes	10		10
Built-in lettering styles (sewing)	5 (Uppercase)		5 (Upper & Lowercase)
Built-in lettering styles (embroidery)		11	11
Built-in embroidery patterns		138	138
Built-in embroidery frame patterns		140 (10 shapes x 14 stitch types)	140 (10 shapes x 14 stitch types)
Needle threading system	advanced	advanced	advanced
Automatic thread cutter	✓	✓	✓
Bobbin winder	✓	✓	✓
SFDS (Square Feed Drive System)	✓		✓
Adjustable presser foot pressure	electronic		electronic
Lock stitch button	✓		✓
Multi-directional sewing			✓ (up to 4 directions)
Adjustable thread tension	manual	automatic	automatic
Electronic slide speed control	✓		✓
Combine stitches	✓		✓
Speed control customised for zig-zag width	✓		✓
Repeated single sewing	✓		✓
Automatic reverse/ reinforcement stitch	✓		✓
Mirror imaging	✓		✓
My Custom Stitch	✓		✓
Realistic preview of the patterns		✓	✓
Patterns – size, rotation, mirror,		✓	√
Font size selection (L-M-S)		✓	✓
Text editing functions –			
multiple line text input		✓	✓
	free motion foot: optional	√	√ free motion foot: optional

* including buttonhole styles